Culture Jamming with Mixed Media

Murphy & Kolin

Unit Overview

-Introduction to ideas surrounding culture jamming

-Exploring Materials: Stencils, Pastels

-Introduction to Final Project: A series of 3 works that exhibit use of stencil, pastel and a combination of both.

Project Objectives:

Chose a **topic**

- Find images to use in creating a message about the topic you choose
- Develop 3-4 sketches of compositions for the three works

Create a series of 3, 8" x 10" art works

 Final artwork must include 1 Artists Proof of: stenciling, 1 of pastels and 1 that combines stencilng and pastels

Write an artist statement using provided questions

(some) CULTURE JAMMING Topics:

Student debt

Wage inequality

Healthcare

Housing

Voting rights

Book banning in schools

LGBTQ+ rights

Climate justice

Racism







Terms to learn

Theme **Culture Jamming** Subvert Mixed Media Studies Repetition Street Art **Stencil Bridge** Composition

Series Appropriated **Photomontages** Parody Impasto **Sgraffito** Postmodern Art/Artist

What is Culture Jamming?



More Culture Jamming Resources For Understanding

<u>Understanding Culture Jamming and How it Can Create Social</u> <u>Change</u>

Culture Jamming and the New Normal

<u>Culture Jamming : Example Art</u>

Exploring Materials: Stenciling

- Introduction to stencil artist: Artiste Ouvier
- Demo Video by Kolin
- Exploring Stencils, Stencil making
- Goal: create one 8" x 10" study of stenciling

<mark>Artiste Ouvier</mark>

Artiste- Ouvrier is a French artist operating in Paris since 1993.
His work began with imitations of artworks by Klimt or Paolo
Uccello as he found, "the usual posters... I found it silly and too far away from the painting".




Artiste Ouvier Additional Info







Demo Video



Exploring Materials: Pastels

- Introduction to artist: Simone Gad
- Exploring Pastels, blending colors and mark making styles
- **Goal:** create one 8" x 10" study of pastel mark making & blending techniques

<mark>Simone Gad</mark>

Austrian born Jewish immigrant to the US in 1951. Working in mixed media collage she used oil pastel to great effect in her work. Known for her discussion of women's issues, she combined imagery of rescue animals and used them as ways of talking about social issues



Simone Gad Additional Info







Oil Pastel Techniques to Try:



Light Application

- · use light pressure to apply color
- texture of paper will be visible

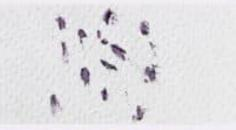
Heavy Application

- · use heavy pressure to apply color
- texture of oil pastel creates painterly effect



Palette Knife Application

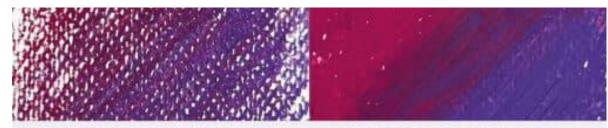
 use a palette knife to create impasto-like layers



Sharp Pencil Application

 use a sharp pencil or toothpick to apply impasto-like details on top of layers

Oil Pastel Techniques to Try:



Light Pressure Blending

- · draw loose messy lines or circles
- · use second pastel to lightly blend colors

Heavy Pressure Blending

- · apply thick layer of oil pastel
- with pressure apply second color on top



Blending With Fingers

 blend the pastel colors using your finger or a cotton swab

Blending With Oil

 use some linseed or baby oil to blend the pastel colors

Oil Pastel Techniques to Try:



Blending With Fingers

 blend the pastel colors using your finger or a cotton swab

Blending With Oil

 use some linseed or baby oil to blend the pastel colors



Palette Mixing

 scrape some oil pastels onto a palette and mix them with a palette knife



Sgraffito

- lay a pastel color on top of another color
- scrape into it with a sharp object

Artist Statement Example

This piece depicts printed images of someone in a hazmat suit spraying crops with pesticides. Next to that image is a photograph of dead plants sprayed with pesticides. I used oil pastels to draw humans eating food implied to be toxic with the colors red and green. Using stencils, I added the text to spell the word toxic over top of the artwork.

I am thinking about the harmful effects of pesticides on the environment and how humans eat food that has been grown using such harsh chemicals. I want to position myself against the use of pesticides through the illustrations in this work.

I used oil pastels and chalk to make the drawings. I colored the black and white photographs with chalk to add color and emphasis to the person spraying the plans and the dead plants. Using oil pastels, collage the images on paper before adding them to the top stencil text.

I wanted to create an image that touches on the issue of health and the environment. We live in America, where factory farming and the heavy use of pesticides are used for mass food production. It is concerning how these chemicals affect humans when they consume foods grown in those toxic environments. I wanted to culture jam this practice of pesticide use and critique it through this project.

Considering how David Leggett uses imagery to critique the lack of positive mainstream representation of Black people. I wanted to do a social critique that challenged a socially accepted topic as "the way it just is" for farming to use chemicals to produce many crops.